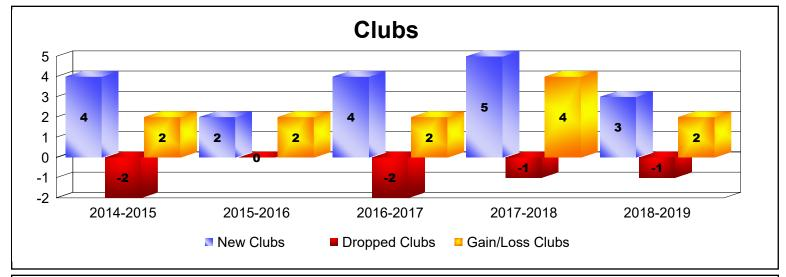
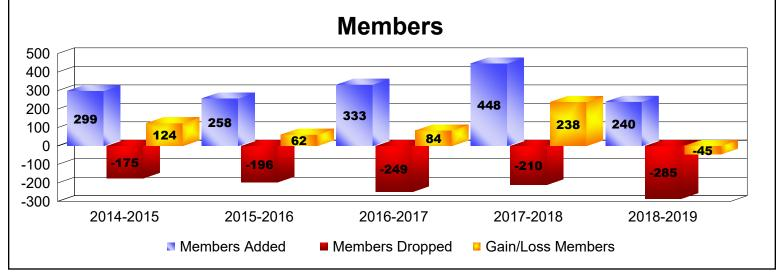
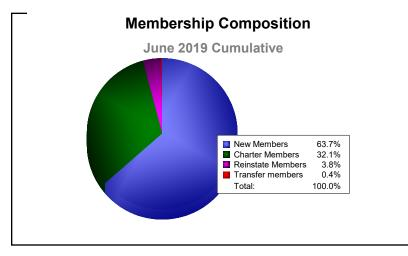
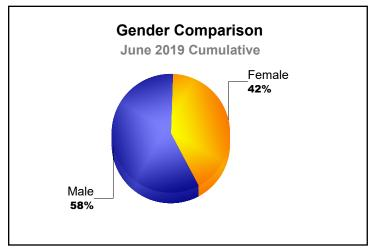
District 301 B2 As of June 2019 Cumulative

Year	New Clubs	Dropped Clubs	Gain/ Loss Clubs	New Members	Charter Members	Reinstate Members	Transfer Members	Total Member Added	Total Members Dropped	Gain/ Loss Members
2014-2015	4	-2	2	182	99	18	0	299	-175	124
2015-2016	2	0	2	156	93	8	1	258	-196	62
2016-2017	4	-2	2	227	81	23	2	333	-249	84
2017-2018	5	-1	4	318	118	6	6	448	-210	238
2018-2019	3	-1	2	153	77	9	1	240	-285	-45
Average	4	-1	2	207	94	13	2	316	-223	93









MBR0065 Page 1 of 1 10/23/2019 1:29:27PM